Overall

Length

2 5/16 in 3 1/16 in 1 7/8 in

3 ½16 in 1 ¹⁵⁄16 in

2 3/4 in

3 in 2 ¾ in

3 1/16 in 3 9/16 in 2 13/16 in

3 ¼16 in 3 %16 in

3 in 2 ³⁄₄ in 3 in 2 ¹³⁄₁₆ in 3 ¹⁄₁₆ in

Single-Wire Tab Lock, Round

Pin Dia. Usabl ouble Wire Snap ound, Steel

1⁄4 in

5∕16 in

¾ in Square, Steel

1⁄4 in

5⁄16 in

⅔ in

D

Usable Length

2 ½ in 1 ¾ in

2 ½ in 1 ¾ in

2 1⁄4 in 2 1⁄2 in 2 1⁄4 in

2 1/2 in 3 in 2 1/4 in 2 1/2 in

 Y8 III
 2 ½ III

 Square, 18-8 Stainless Steel
 3 in

 ¼ in
 2 ½ in

 ¾ in
 2 ½ in

Pkg. Qty.

ltem

No.

5VU70 5VU73 5VU76 5VU79 5VU82 5VU85 5VU85 5VU88 5VU91 5VU91 5VU94 5VU97 5VV10

3HLA2 3HLA4 3HLA6

3HLA3 3HLA5 3HLA7



Pkg. Qty.

Double-Wire Snap, Square

Item

No.

3HKP4 3DZN8 5VU61

3DZN9


5VU67

5VU31 5VU34 5VU37

3HKP5 2UJG4 5VU46

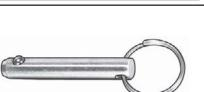
5VU49 2UJG5

5VU16 5VU19 5VU22 5VU25 5VU25



Coiled Tension

Safe	ety P	ins	<i>it</i> w B	<i>rrw</i> Bee Leitzke					
 Zinc-p 	3% in								
Usable Length	Overall Length	Wire Dia.	Brand	ltem No.	Pkg. Qty.	5% in 34 in			
	Duty Wit			011100	100				
1 1/4 in	1 5% in	0.047 in	-	2UJG6	100	Single Wire Ta			
1 ½ in	1 53/64 in	0.047 in	-	2UJG7	100	Round, Steel			
2 1/2 in	3 in	0.063 in		2UJG8	100	1/4 in			
Coiled Te						5⁄16 in			
15/16 in	1 %16 in	0.047 in	—	2WZV5	25	3⁄8 in			
1 1/16 in	1 ¾ in	0.058 in	—	2WZV6	25	Square, Steel			
1 11/16 in	2 3⁄4 in	0.091 in	_	2WZV7	25	1/4 in			
2 13/16 in	4 3/8 in	0.12 in	Itw Bee Leitzke	2WZV8	10	5/16 in			
3 ¾ in	5 ¾ in	0.148 in	Itw Bee Leitzke	2WZV9	10	3% in			



Ring Pins

Feature a ball detent locking mechanism. Also known as detent or quick-release pins.

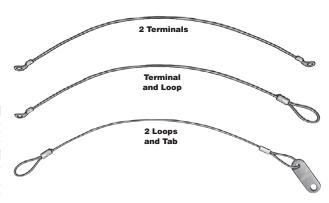
Pin Dia.	Length	Usable Length	ltem No.	Pkg. Qty.
C1215/C1018	Steel, Zinc-P			
	1 in	¹³ ⁄16 in	3HLJ7	10
3⁄16 in	1 ½ in	1 5/16 in	3HLJ8	10
	2 in	1 ¹³ /16 in	3HLJ9	10
	1 in	3⁄4 in	3HLK1	10
	1 ½ in	1 1/4 in	3HLK2	10
1⁄4 in	2 in	1 3/4 in	3HLK3	10
	2 ½ in	2 1/4 in	3HLK4	10
	3 in	2 3/4 in	3HLK5	10
	2 in	1 5⁄8 in	3HLK6	10
5⁄16 in	2 ½ in	2 1/8 in	3HLK7	10
	3 in	2 5⁄8 in	3HLK8	10
	2 in	1 5⁄8 in	3HLK9	5
3⁄8 in	2 1/2 in	2 1/8 in	3HLL1	5
	3 in	2 5⁄8 in	3HLL2	5
	2 in	1 1/2 in	3HLL4	5
1⁄2 in	2 1/2 in	2 in	3HLL5	5
72 IN	3 in	2 1/2 in	3HLL6	5
	4 in	3 ½ in	3HLL8	5

Lanyards

*ITW***Bee Leitzke**

Help prevent the loss of fasteners, and also secure 2 mating-type fasteners to one another. Stainless steel tab permits lanyards that have a tab to be screwed to a flat surface. 3/64" wire dia. nylon coated to 1/16".

Туре	Pkg. Qty.	6 in LENGTH Item No.	12 in LENGTH Item No.	18 in LENGTH Item No.
Stainless Steel, Nylon Coating				
2 Terminals	5	3HLE7	3HLE8	3HLE9
Terminal and Loop	5	3HLF1	3HLF2	3HLF3
2 Loops	5	3HLF4	3HLF5	3HLF6
2 Loops and Tab	5	3HLF7	3HLF8	3HLF9
Galvanized Steel, Nylon Coating				
2 Terminals	10	3HLD3	3HLD4	3HLD5
Terminal and Loop	10	3HLD6	3HLD7	3HLD8
2 Loops	10	3HLD9	3HLE1	3HLE2
2 Loops and Tab	5	3HLE3	3HLE4	3HLE5



2052 **GRAINGER**® Find even MORE on Grainger.com®

1-800-GRAINGER (472-4643)



Coiled Tension Snap, Square

Overall Length

3 ¹¹/₁₆ in 4 ³/₁₆ in 4 ¹¹/₁₆ in 3 ¹¹/₁₆ in 4 ¹¹/₁₆ in

3 ¹¹/₁₆ in 4 ³/₁₆ in 4 ¹¹/₁₆ in 5 ³/₄ in 5 ¹⁶/₂₃ in 7 ¹⁶/₂₃ in

2 ¼ in 2 in 2 in

3 in 2 ¾ in 3 in

Snap Pins

juare, Steel

1⁄4 in

3⁄4 in Single Wire Tab Lock Round, Steel

Dia. Usable Length Coil Tension Snap

in 4<u>in</u>

3 in 4 in

3 in

3 ½ in 4 in 4 in

4 in 6 in

3⁄4 in

3/4

1 3/4 in

2 ½ in 2 ½ in 2 ½ in

nclude an easy-swivel, big-grip handle and high-tension hairpin cotter. Yellow zinc finish.

¹³ /16 in	3HLJ7	10		Hitch Pins			Hitch Pins With Lanyard				Bent Hitch Pins			
1 5⁄16 in	3HLJ8	10	Pin	Usable		Item	Pkg.	Usable		Itém	Pkg.	Usable	Item	Pkg.
1 ¹³ /16 in	3HLJ9	10	Dia.	Length	Length	No.	Qty.	Length	Length	No.	Qty.	Length	No.	Qty.
3⁄4 in	3HLK1	10	3% in	4 in	4 3/8 in	3HLL9	1	4 in	4 3/8 in	3HLP6	1	4 in	3HLR8	1
1 1⁄4 in	3HLK2	10	1⁄2 in	4 in	4 ¾ in	3HLN1	1	4 in	4 3⁄4 in	3HLP7	1	2 1/2 in	3HLR9	1
1 3⁄4 in	3HLK3	10		5 ¾ in	6 ½ in	3HLN2	1	5 ¾ in	6 1/2 in	3HLP8	1	3 in	3HLT1	1
2 ¼ in	3HLK4	10		—	—	—	_	—	_	—	—	4 in	3HLT2	1
2 3⁄4 in	3HLK5	10	5% in	5 ¾ in	6 ½ in	3HLN4	1	6 in	6 3⁄4 in	3HLR1	1	4 in	3HLT4	1
1 5⁄8 in	3HLK6	10		6 in	6 3⁄4 in	3HLN5	1	—	—	—	_	—	—	—
2 1/8 in	3HLK7	10		4 in	4 ¾ in	3HLN3	1	4 in	4 ¾ in	3HLP9	1	3 in	3HLT3	1
2 5⁄8 in	3HLK8	10	3⁄4 in	4 1⁄4 in	5 in	3HLN7	1	6 ¼ in	7 in	3HLR3	1	4 1/2 in	3HLT6	1
1 5⁄8 in	3HLK9	5		5 ¼ in	6 in	3HLN8	1	_	_	_	_	—	_	_
2 1/8 in	3HLL1	5		6 ¼ in	7 in	3HLN9	1	—	_	—	—	—	—	_
2 5⁄8 in	3HLL2	5		4 in	4 3⁄4 in	3HLN6	1	4 ¼ in	5 in	3HLR2	1	3 1/2 in	3HLT5	1
1 1/2 in	3HLL4	5	7/8 in	4 ¼ in	5 ¼ in	3HLP1	1	6 ½ in	7 1/2 in	3HLR4	1	—	_	_
2 in	3HLL5	5	1 in	7 in	8 in	3HLP3	1	6 ¾ in	7 3⁄4 in	3HLR5	1	—	—	_
2 1/2 in	3HLL6	5		4 3⁄4 in	5 3⁄4 in	3HLP2	1	6 3⁄4 in	7 3⁄4 in	3HLR5	1	4 ¾ in	3HLT7	1
3 1/2 in	3HLL8	5	1 1⁄4 in	7 in	7 ¾ in	3HLP5	1	_	_				_	_